Solid Waste Study

PRESENTATION TO COMMISSION

BULLOCH COUNTY, GA AUGUST 16, 2022













Tasks Completed to Date



- Compiled & reviewed existing system information
- Site visit: interviewed staff, toured facilities and waste management drop-offs
- Estimated material generation
- Researched recycling markets
- Conducted cost of service analysis
- Analysis of alternative service provision
- Conducted working meetings with staff

Key Findings



- High level of service offered
 - 21 sites to maintain and service is resource intensive
 - Most open 7 days per week, 12.5 hours/day
- Number of locations makes it challenging to manage and control the misbehavors
 - Sites are unstaffed
 - Materials commonly placed outside and around containers
- Mutually beneficial program utilizing inmate labor
- Pay rate below average (benefit package good)
- Nice (new) sanitation operations headquarters

Quick County Comparison

4

Community	Population	Households	Land in Sq.Mi.	# County Convenience Ctrs	Sq.Mi. per Site	Uninc. HH per Site
Bulloch County GA	82,442		672.81	21	32	
Unincorporated HF	1	19,501				929
Union County NC	238,267		631.52	6	105	
Unincorporated HF	1	26,194				4,366
Liberty County GA	65,256		489.80	7	70	
Unincorporated HF	1	6,461				923

Estimated Generation per HH

5

Total	34,501
Estimated Incorporated Households	15,000
Unincorporated Households	19,501

Material Stream	Annual Tons	Tons/HH (Unincorporated Only)	Tons/HH (All HHs)
Bulk (MSW)	16,519	0.85	0.48
Inert (Yard Waste)	1,398	0.07	0.04
Tires	275	0.01	0.01
Metal	455	0.02	0.01
Total	18,647	0.96	0.54

Cost of Service Analysis

 $\left[6\right]$

Full Cost of Current Services

7

Cost Center	Annual Revenue Need	Adjusted Annual Revenue Need*
Mgmt & Admin	\$524,036	
Collection	\$2,523,483	\$2,989,111
Convenience Centers	\$2,288,030	\$2,710,213
Container Rental Services	\$235,452	\$278,898
Facilities	\$131,256	\$155,475
MRF	\$131,256	\$155,475
Other	\$185,288	\$219,477
Total	\$3,364,063	\$3,364,063

Preliminary Cost per Household

	\circ	- 11
	X))
	U	
<i>\</i>	_	//
~		

Unincorporated Households (HH)	19,501
Estimated Incorporated Households	15,000
Total Households	34,501
Convenience Center Annual Cost	\$2,710,213
Annual Cost per Unincorporated HHs	\$138.98
Annual Cost per All HHs	\$78.55

Alternatives Considered (to Date)

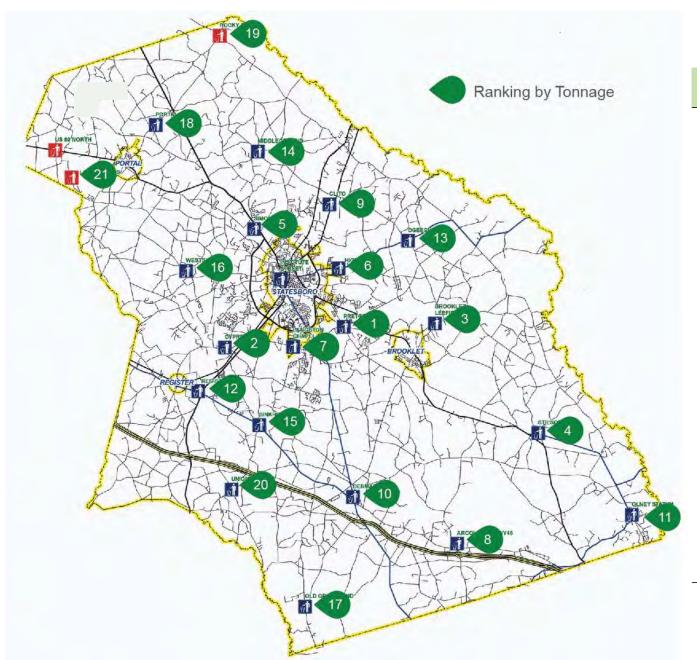


- Consolidate convenience centers and leave unstaffed
- Re-open MRF and Statesboro recycling site
- Consolidate and staff sites & offer recycling at the consolidated sites

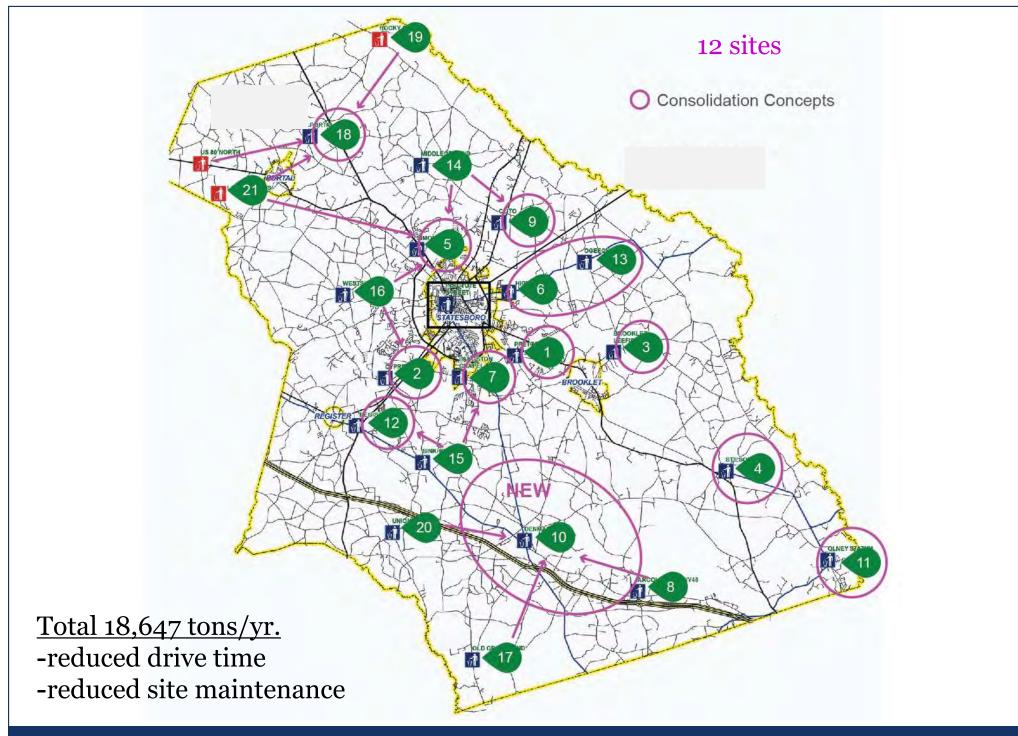
Collection Center Consolidation

10

ALTERNATIVE #1



Rank by Tons	Site	Total Tons
1	6 Points / Pretoria	1,964
2	Cypress Lake	1,824
3	Leefield	1,308
4	Stilson	1,237
5	Simons Road	1,189
6	Hwy 24	1,088
7	Langston Chapel	1,033
8	Arcola / 46	995
9	Clito	974
10	Denmark	932
11	Olney Station	929
12	Pine Inn	811
13	Ogeechee	782
14	Middleground	754
15	Sinkhole	581
16	Westside	559
17	Old Groveland	432
18	Portal 80 West	418
19	Rocky Ford	363
20	Union Church	357
21	Lake Collins	116
	Total	18,647



Consolidation Fiscal Impact



- Approximately 1% annual cost savings
 - < \$50,000 annual expense reduction
- Additional savings for maintaining fewer sites
- Capital investment required for new regional site in region of current Denmark site

Further Considerations



- Reduce hours of operation based on industry standards
- Sites are still unstaffed under this alternative
- Recycling is not included in this alternative

Reopen MRF and Statesboro Recycling Site

15

ALTERNATIVE #2

Resume Material Recovery Facility/Recycling Center Operations Analysis

- Estimated Recycling Tonnage ~ 550 residential tons
- Staffed collection site(s) serviced by County trucks
 - Statesboro Recycling site staff—one 40 hr. FTE \$39,109
 - Possible unmanned drop-off at entry to TS/MRF
- MRF Staffing and Operation Expenses

Cost Center	FTE	Cost
Full-Time Supervisor/Foreman*	1	\$66,496
Part-Time Recycling Site Attendant	0.5	\$24,554
Sorters (Inmate Labor)	4.0	\$0
Utilities/Supplies		\$40,000
Total	5.5	\$131,051

^{*.5} considered for MRF ops, .5 considered for area recycling professional tasks

Reopen MRF and Statesboro Recycling Site Fiscal Impacts

17

Fiscal Impacts of Consolidated Sites, Re-Opened MRF, and Re-Opened Statesboro Site				
Current Full Cost of Convenience Centers	\$2,710,213			
Current Full Cost of MRF	\$155,475			
Total Current Full Cost of CCs and MRF	\$2,865,688			
New Full Cost of Convenience Centers	\$2,668,244			
New Full Cost of MRF	\$333,194			
Total New Full Cost	\$3,001,439			
Estimated Increase Percent	4.7%			
Estimate Increase Total	\$136,000			

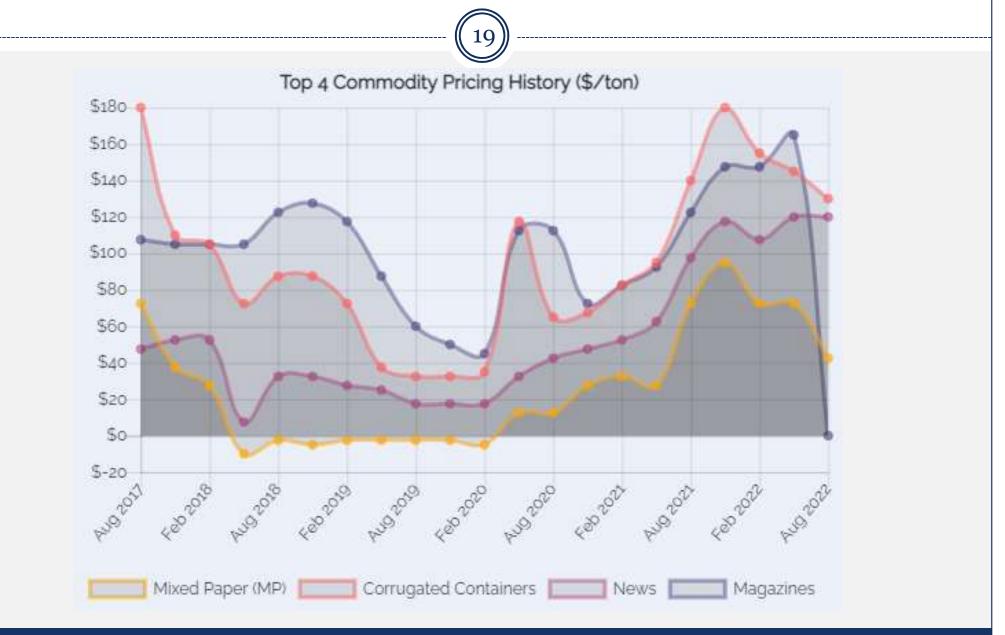
Recent Recycling Market Analysis



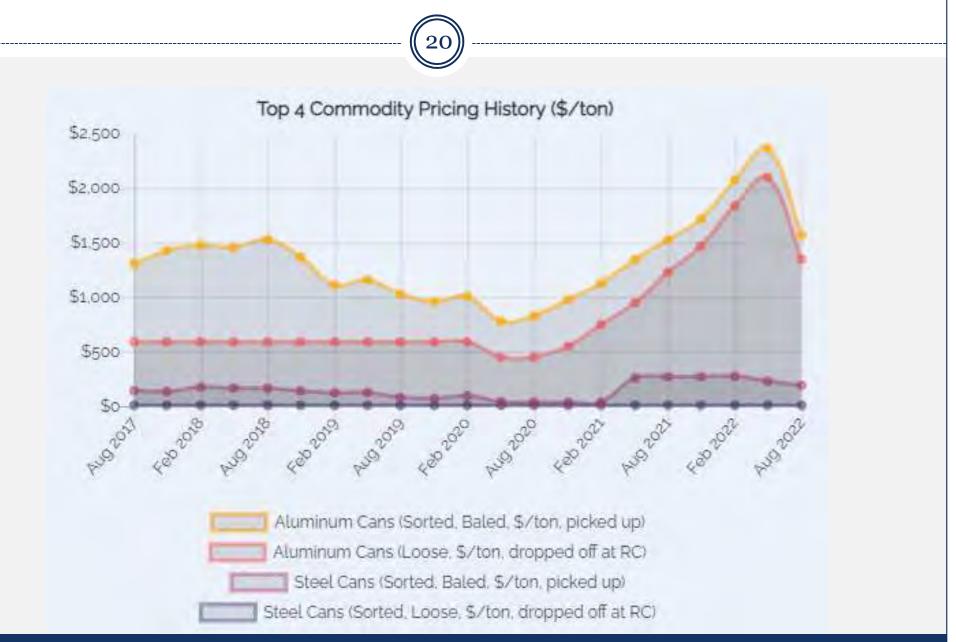
- Market began rebounding in early 2021
- Brokers regained interest in securing materials



Fiber Materials



Metal Cans



Plastic Recyclables



Markets.net Southeast market index

Glass Jars and Bottles



Outlets for Material



- Several brokers spoken to, interested in various materials
 - Grief Recycling
 - KW Plastics
 - Sonoco
 - Transtech
 - WestRock
- Local entrepreneur Boro Recycling
 - Process using all household plastics and glass to make landscape aggregate and other materials

Staff Consolidated Sites & Add Recycling Containers

24

ALTERNATIVE #3

Description



- Consolidate the centers as in the first alternative
- Open MRF and Statesboro Recycling site as in the second alternative
- Staff the consolidated sites for limited hours (assumes 40 hours/week x 13 site attendants @\$39,109 ea.)
- Add a recycling container(s) at each of the consolidated sites

Staff Consolidated Sites & Add Recycling Containers Fiscal Impacts



Fiscal Impacts of Consolidated Sites, Re-Opened MRF, Re-Opened Statesboro Site, and Recycling at All Sites				
Current Full Cost of Convenience Centers	\$2,710,213			
Current Full Cost of MRF	\$155,475			
Total Current Full Cost of CCs and MRF	\$2,865,688			
New Full Cost of Convenience Centers	\$3,169,745			
New Full Cost of MRF	\$326,178			
Total New Full Cost	\$3,495,923			
Estimated Increase Percent	22.0%			
Estimate Increase Total	\$630,000			

System Funding Consideration



Sanitation Services in Bulloch County



Municipality	Households	Refuse	Recycling	Yard Waste	Bulk
Statesboro	14,206	1x/wk	None	1x/wk	On-Call
Brooklet	663	1x/wk	None	1x/wk	None
Portal	274	1x/wk	None	None	None
Register	68	N/A	N/A	N/A	N/A
Unincorporated County	19,501	None	None	None	None
Total	34,712				

Conceptual Assessment Structure



	Baseline			Scenario 3	
Municipality	Households A	Annual Assessment	Annual Revenue	Annual Assessment	Annual Revenue
Statesboro	14,206	\$13.14	\$186,737	\$21.74	\$308,813
Brooklet	663	\$13.14	\$8,715	\$21.74	\$14,412
Portal	274	\$27.49	\$7,532	\$38.75	\$10,618
Register	68	\$136.07	\$9,252	\$161.58	\$10,988
Unincorporated County	19,501	\$136.07	\$2,653,452	\$161.58	\$3,151,092
Total	34,712		\$2,865,688		\$3,495,923

Discussion Points



- Curbside Polycart Collection (contracted or County)
 - Bulloch County unpaved roads and heavy collection trucks
- Labor costs
 - Low pay scale
 - Inmate labor vs. privatizing → large cost savings
- Next steps

Questions

31

John Culbertson, Principal (407) 380-8951 | <u>jculbertson@mswconsultants.com</u>

www.mswconsultants.com

