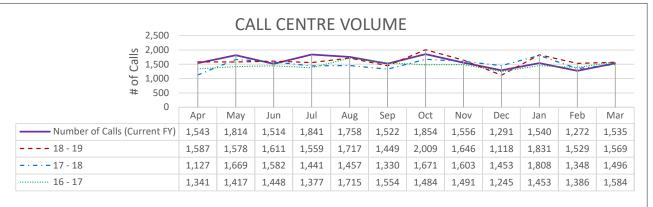
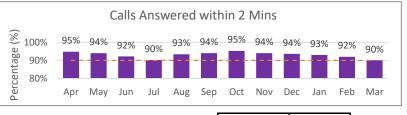
FISCAL YEAR 2019 - 2020 (Q4)

Benchmark: 90% or greater



FISCAL YR	TOTAL
19 - 20	19,040
18 - 19	19,203
17 - 18	17,985
16 - 17	17,495

AVERAGE



AVERAGE



Benchmark: 45 seconds or less

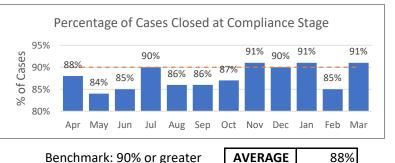


93%

TOTAL

2171

26 seconds



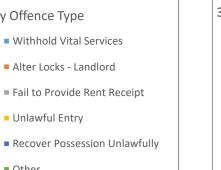
Compliance Cases by Offence Type


Unlawful Entry

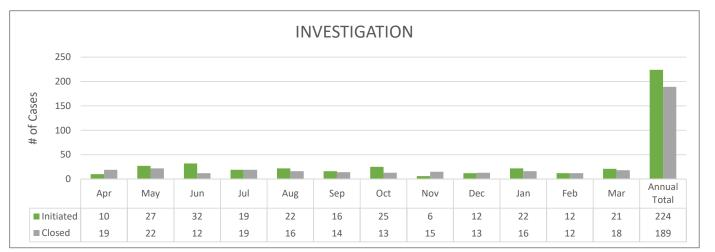
Other

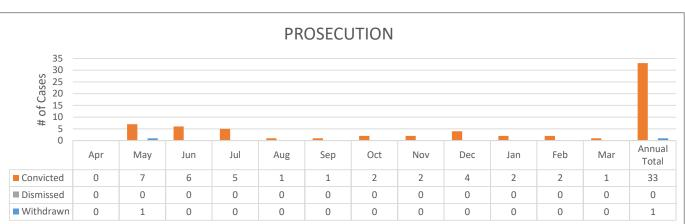
29%



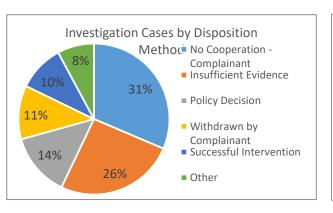


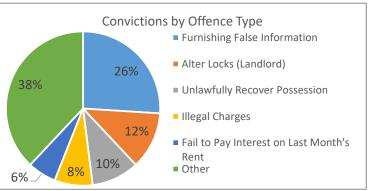






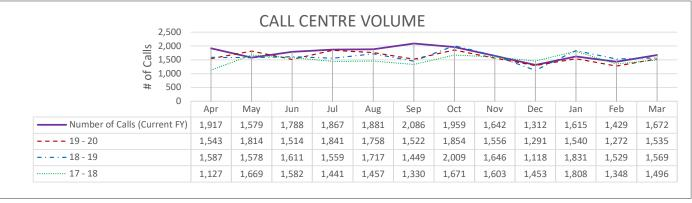






GENERATED ON: May/14/2020

FISCAL YEAR 2020 - 2021 (Q4)



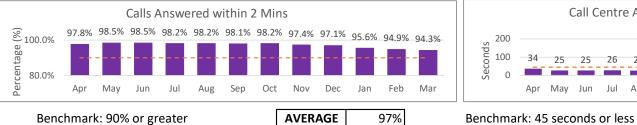
FISCAL YR	TOTAL
20 - 21	20,747
19 - 20	19,040
18 - 19	19,203
17 - 18	17,985

AVERAGE

49 seconds

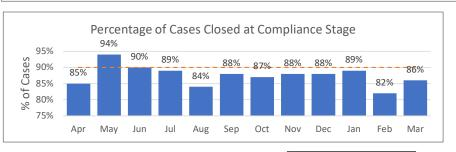
TOTAL

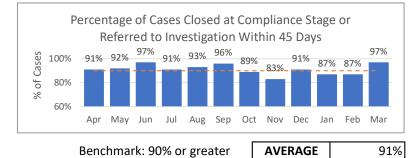
1683

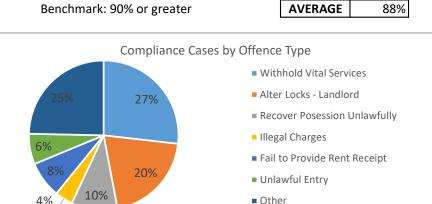


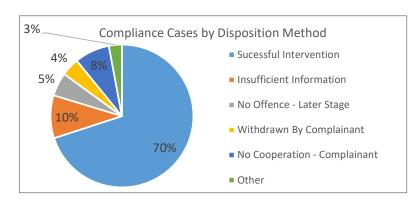


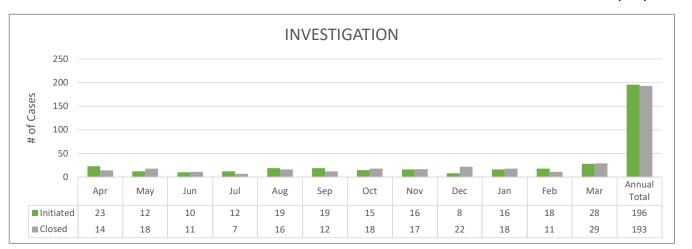
COMPLIANCE | 172 | 135 | 133 | 144 | 126 | 153 | 149 | 99 | 114 | 111 | 111 | 111 | 111 | 111 | 111 | 111 | 111 | 111 | 111 | 111 | 111 | 111 | 111 | 111 | 111 | 111 | 111 | 111 | 111 | 111 | 111 | 111 | 111 | 111 | 111 | 111 | 111 | 111 | 111 | 111 | 111 | 111 | 111 | 111 | 111 | 111 | 111 | 111 | 111 | 111 | 111 | 111 | 111 | 111 | 111 | 111 | 111 | 111 | 111 | 111 | 111 | 111 | 111 | 111 | 111 | 111 | 111 | 111 | 111 | 111 | 111 | 111 | 111 | 111 | 111 | 111 | 111 | 111 | 111 | 111 | 111 | 111 | 111 | 111 | 111 | 111 | 111 | 111 | 111 | 111 | 111 | 111 | 111 | 111 | 111 | 111 | 111 | 111 | 111 | 111 | 111 | 111 | 111 | 111 | 111 | 111 | 111 | 111 | 111 | 111 | 111 | 111 | 111 | 111 | 111 | 111 | 111 | 111 | 111 | 111 | 111 | 111 | 111 | 111 | 111 | 111 | 111 | 111 | 111 | 111 | 111 | 111 | 111 | 111 | 111 | 111 | 111 | 111 | 111 | 111 | 111 | 111 | 111 | 111 | 111 | 111 | 111 | 111 | 111 | 111 | 111 | 111 | 111 | 111 | 111 | 111 | 111 | 111 | 111 | 111 | 111 | 111 | 111 | 111 | 111 | 111 | 111 | 111 | 111 | 111 | 111 | 111 | 111 | 111 | 111 | 111 | 111 | 111 | 111 | 111 | 111 | 111 | 111 | 111 | 111 | 111 | 111 | 111 | 111 | 111 | 111 | 111 | 111 | 111 | 111 | 111 | 111 | 111 | 111 | 111 | 111 | 111 | 111 | 111 | 111 | 111 | 111 | 111 | 111 | 111 | 111 | 111 | 111 | 111 | 111 | 111 | 111 | 111 | 111 | 111 | 111 | 111 | 111 | 111 | 111 | 111 | 111 | 111 | 111 | 111 | 111 | 111 | 111 | 111 | 111 | 111 | 111 | 111 | 111 | 111 | 111 | 111 | 111 | 111 | 111 | 111 | 111 | 111 | 111 | 111 | 111 | 111 | 111 | 111 | 111 | 111 | 111 | 111 | 111 | 111 | 111 | 111 | 111 | 111 | 111 | 111 | 111 | 111 | 111 | 111 | 111 | 111 | 111 | 111 | 111 | 111 | 111 | 111 | 111 | 111 | 111 | 111 | 111 | 111 | 111 | 111 | 111 | 111 | 111 | 111 | 111 | 111 | 111 | 111 | 111 | 111 | 111 | 111 | 111 | 111 | 111 | 111 | 111 | 111 | 111 | 111 | 111 | 111 | 111 | 111 | 111 | 111 | 111 | 111 | 111 | 111 | 111 | 111 | 111 | 111 | 111 | 111 | 111 | 111 | 111 | 111 | 111 | 111 | 111 | 111 | 111 | 111 | 111 | 111 | 111 | 111 | 111 | 111 | 111 |

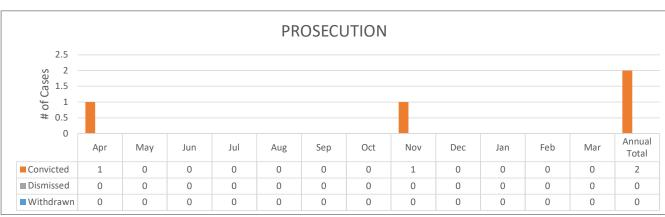




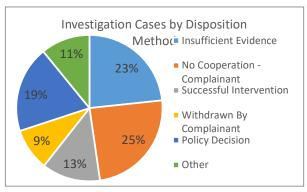


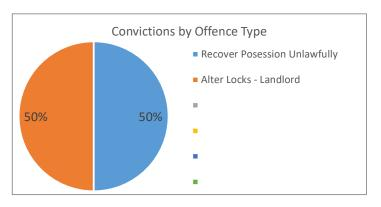






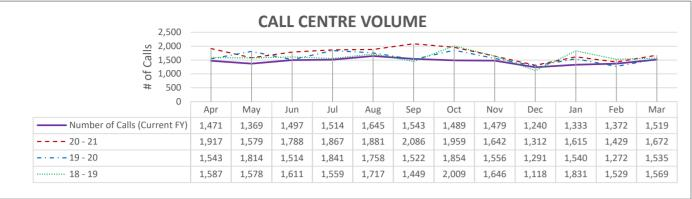






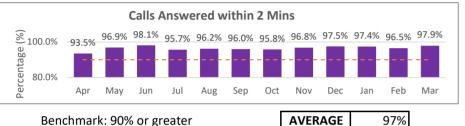
GENERATED ON: Jul/20/2023

FISCAL YEAR 2021 - 2022 (Q)



TOTAL
17,471
20,747
19,040
19,203

AVERAGE 72 seconds



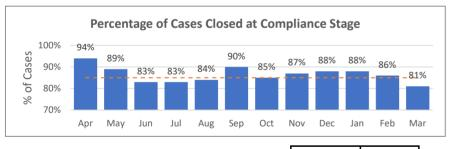


Benchmark: 43 seconds or less



87%

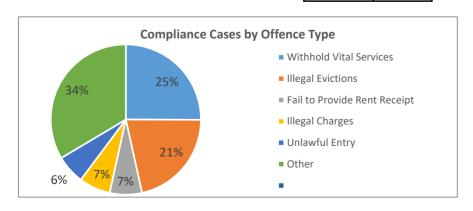




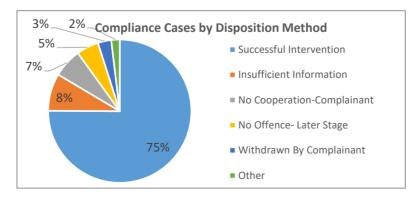
AVERAGE

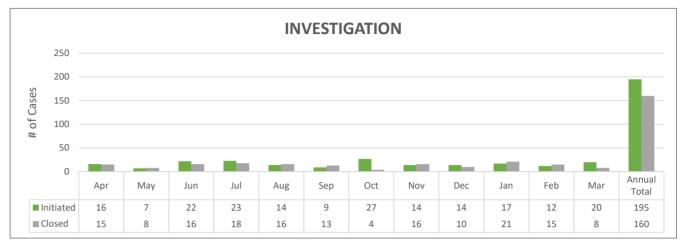


Benchmark: 90% or greater

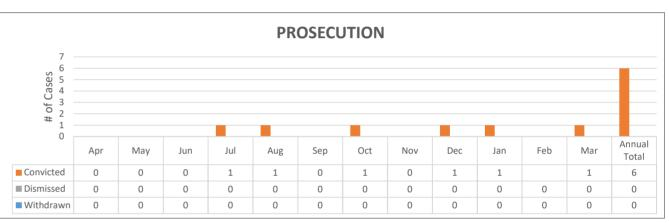


Benchmark: 85% or greater

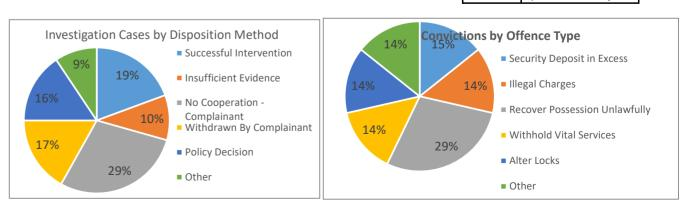




GENERATED ON: May/13/2022



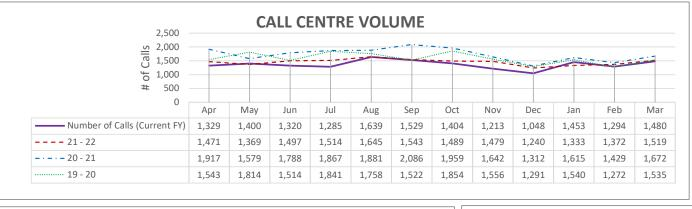




AVERAGE

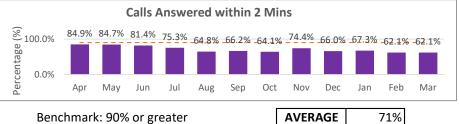
91%

FISCAL YEAR 2022 - 2023 (Q4)



TOTAL
16,394
17,471
20,747
19,040

AVERAGE | 126 seconds





Benchmark: 43 seconds or less







31%

Compliance Cases by Offence Type

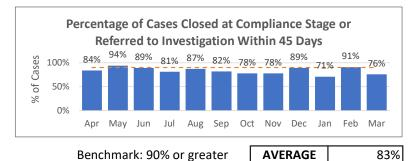
Other

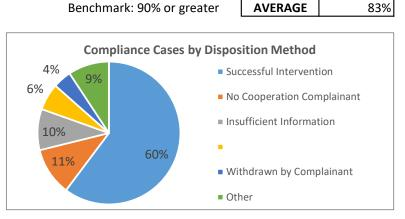
Recover Possession Unlawfully

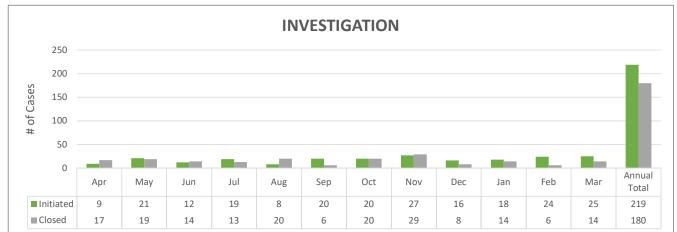
■ Harass Lndlord Rights/Board

Fail to Provide Rent Receipt

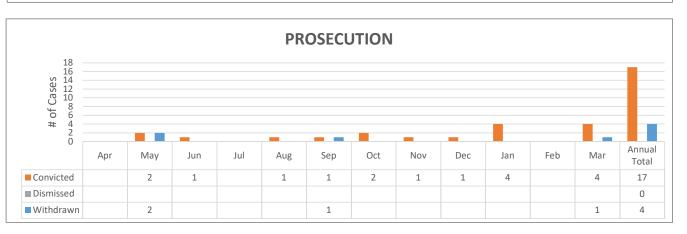
Withhold Vital Servies







GENERATED ON: Jul/20/2023





TOTAL | \$

121,800

